

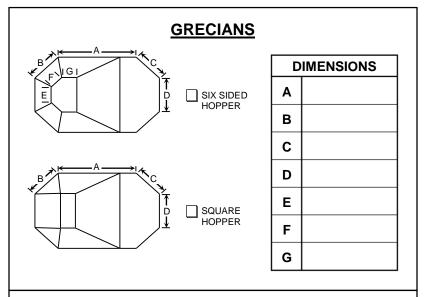
## LINER ORDER / QUOTE

COMPANY:		
ADDRESS:	DATE	
CITY, STATE, ZIP:	P.O. NUMBER	
PERSON TO CONTACT:	□ ORDERQUANTITY	
PHONE NUMBER:	□ QUOTEQUANTITY	
JOB NAME	Osfsty Lades	
SHIP VIA	Safety Ledge  □ NO LEDGE	
* NOTE BELOW IF DIFFERENT SHIPPING ADDRESS	□ LEDGE OF INCHES	
Shape of Pool  RECTANGLE [SPECIFY CORNERS]  SQUARE  RADIUS OFFEETINCHES  DIAGONAL OFFEETINCHES  OVAL [SEE BACK PAGE]  GRECIAN [SEE BACK PAGE]  OTHER [INCLUDE DRAWING]  Wall Pattern:  20 Mil  27 Mil  Beaded  Overlap of Inches  Bottom Pattern:  20 Mil  27 Mil	Stairs - [Specify Location]    FIBERGLASS   RADIUSED STAIRS   STRAIGHT STAIRS   RECTANGULAR STAIR [SEE BACK PAGE]   SPECIAL SHAPE STAIR   [INCLUDE DRAWING & DIMENSIONS]   TEXTURED STEP MATERIAL   NONE  Type of Pool   RESIDENTIAL	
	FROM SHALLOW END	
SPECIAL INSTRUCTIONS  OFFICIAL INSTRUCTIONS	Location of Wall Seam  NO PREFERENCE  AT LOCATION SHOWN  [PLEASE INCLUDE DIMENSIONS]  GARRETT LINERS, INC. IS NOT RESPONSIBLE FOR PATTERN MISALIGNMENT.	
CIRCLE STAIR LOCATION POOL N	MANUFACTURER ( IF KNOWN )	

Garrett Liners, Inc. • 295 Lower Morrisville Road • Fallsington, PA 19054
E-MAIL info@garrettliners.com • PHONE 1-800-222-3650 • FAX 1-800-222-5250
Visit our website at www.GarrettLiners.com



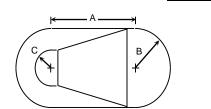
## SUPPLEMENTAL INFORMATION



**OVALS** 

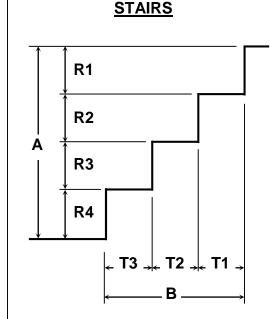
## **IMPORTANT!**

- ALL MEASUREMENTS SHOULD BE ACCURATE HORIZONTAL AND VERTICAL DIMENSIONS WITH NO ALLOWANCE FOR STRETCH. MEASURE CAREFULLY, AND DON'T TAKE ANYTHING FOR GRANTED.
- 2. WALL HEIGHT DIMENSION IS THE FINISHED DIMENSION FROM BEAD HOLDER TO FLOOR, NOT THE PANEL HEIGHT. THIS CAN VARY AROUND THE POOL. SO MEASURE AT SHALLOW END WALL, AT BREAKOVER, AND AT DEEP END WALL AND NOTE ANY VARIATIONS.
- 3. PLEASE CHECK THAT ALL DIMENSIONS ADD UP TO ANY OVERALL DIMENSIONS.
- 4. PLEASE INDICATE IF BOTTOM AND/OR GUTTERS ARE ROUNDED.
- 5. ALL OVER BOTTOM PATTERN LINERS ARE AVAILABLE. PLEASE CONSULT THE PRICING SHEET FOR EXTRA CHARGES.



D	DIMENSIONS		
Α			
В			
С			

[ FOR SQUARE OR WEDGE TYPE BOTTOM, PLEASE INCLUDE A DRAWING ]



	DIMENSIONS		
	Α		
	В		
	R1		
	R2		
	R3		
	R4		
	<b>T1</b>		
	T2		
	Т3		
•			

	TOP VIE	<u>EW</u>			
	<del></del>	$\rightarrow$			
1. SPECIFY ALL STAIR CORNER TYPES AND SIZES: [RADIUS, DIAGONAL, or SQUARE]					
FRONT [T	YPE]:	[SIZE]	<b>:</b>		
BACK [TY	PE]:	[SIZE]	<u>:</u>		
2. IS BOTTOM RISER FLUSH WITH POOL WALL?					
☐ YES					
☐ NO, SE	T BACK	INCHES			
3. ROD RETA	INERS: U YES	□ NO			

TYPE: ☐ POCKETS ☐ LOOPS ☐ FLAPS

5. \* BE SURE TO SPECIFY STAIR LOCATION \*

4. TEXTURED STEP MATERIAL: ☐ YES

☐ NO